

What's New with the CAS Applicant Experience?

July 24, 2023







Agenda

- Application Tour
- 2. Understanding Release Notes
- New CAS Releases
 (January 2022 July 2023)
- 4. Shared Lookup Table Updates
- 5. Q&A



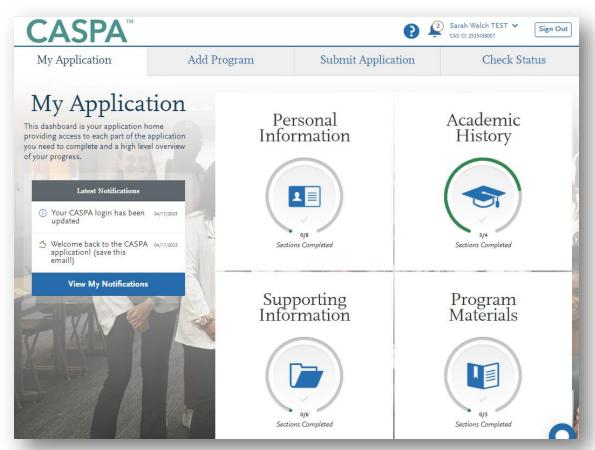
Meet Our Presenter

Katie Wedgewood Knowledge Strategist Liaison





Let's take a tour!





Have questions about the application?

Contact a member of your account team!

- Client Success Manager (CSM)
- Client Success Director (CSD) / Account Director (AD)

Applicants have a dedicated customer service support team:

- Live chat
- Email
- Phone
- Applicant Help Center

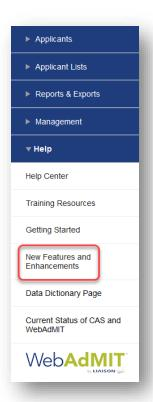


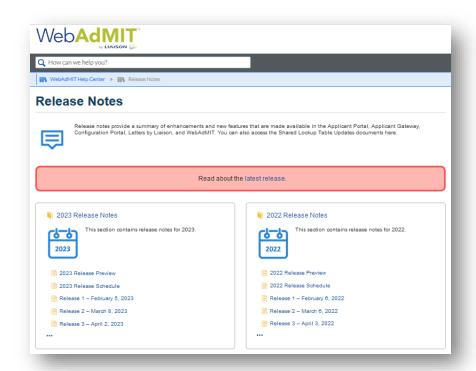
What are release notes?

- Monthly process
- Summary of new features and enhancements
 - Current software trends and current events
 - Your feedback
- Can include screenshots, step-by-step instructions, best practices
- Highlights the benefit for you
- New documentation (e.g., reference guides, etc.)
- Scheduled maintenance
- Upcoming events, webinars, etc.



How do I find my release notes?









Q How can we help you?

III\ WebAdMITHelp Center > III\ Release Notes > ■ 2023 Release Notes > ■ Release 6 - July 9, 2023

Release 6 - July 9, 2023

New Features and Enhancements

WebAdMIT Enhancements

Disclaimer: on rare occasions, a new feature or enhancement may be moved to a future release or otherwise subject to change.

Vertical Column Borders Throughout Entire Table

This enhancement is automatically available for use by all CASs and participating programs. No action is required on the part of any association, school, or program. Contact a member of your account team for more information.

The data within many of WebAdMIT's panels are displayed in tables. With this enhancement, the vertical column borders display throughout the entire table. Previously, vertical column borders only appeared in table headers. This enhancement recreases some of the display formatting from the old user interfance.

Table of contents
 New Features and Enhancement:

WebAdMIT Enhancements

Undated CAS and Cycle Drop-down Sor

Entire Table

Ongoing Maintenance Upcoming Events

Previous table layout without vertical column borders



New table layout with vertical column borders



This enhancement was inspired by user feedback.

Updated CAS and Cycle Drop-down Sort Order

This enhancement is automatically available for use by all CASs and participating programs. No action is required on the part of any association, school, or program. Contact a member of your account team for more information.

- their you can a user's account, the GAS and Gode selections under the mounty Assignments for Organization drop-down are now sorted in this order
- Cycle (most recent listed first)
 CAS (sorted alphabetically)

This enhancement improves the readability and navigation of this drop-down

This enhancement was inspired by user feedback

Ongoing Maintenance

Please review the list of scheduled downtime/maintenance and product update

Event	Date	Details
Sandbox Environment Refresh	July 10, 2023	The WebAdMIT Sandbox environment (sandbox.webadmit.org) was refreshe- with current (cleansed) production data and program configurations. Any test exports, custom fields, etc., in the current sandbox were overwritten.
Sandbox Environment Refresh	August 7, 2023	The WebAdMIT Sandbox environment (sandbox.webadmit.org) will be refreshed with current (deansed) production data and program configurations Any test exports, custom fields, etc., in the current sandbox will be overwritten
Shared Lookup Table Updates	August 27, 2023	Many fields in the Applicant Portal contain predefined answer values that applicants can select, for example, the Country and County fields both have predefined answer values. These values are housed in shared "flooily tables" which are viewable in your CASS/UniCAS's data dictionary (located under the Help panel in WebdAMIT.
		Lookup table change requests should be sent to a member of your account team, who will compile and review these requests. The deadline to submit change requests was June 15, 2023. New lookup table values will appear in the Applicant Portal on August 27, 2023 (subject to change). Review the Shared Lookup Table Undelse soage for more information.

Upcoming Events

Event	Date	Details
SOLD OUT - Liaison CAS Experience in Chicago, IL	July 24–25, 2023	Refine your skills, broaden your perspectives, and elevate your strategic thinking alongside like-minded higher ed professionals at the inaugural Liaison CAS Experience, July 24–25 in Chicago, IL. Register now!

Anatomy of a Release Note

- New Features and Enhancements (broken up by product)
- Ongoing Maintenance
- Upcoming Events
- Table of contents





User Interface Updates



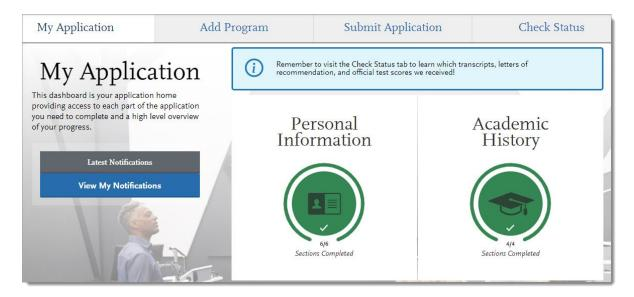
Name Label Changes for Clarity and Inclusivity

• **Display Name** field removed from the account creation and My Profile pages



Notification Banner on Dashboard*

CAS custom tips and best practices





Validate Date of Birth with Age

- After an applicant enters their date of birth
- Additional point of review





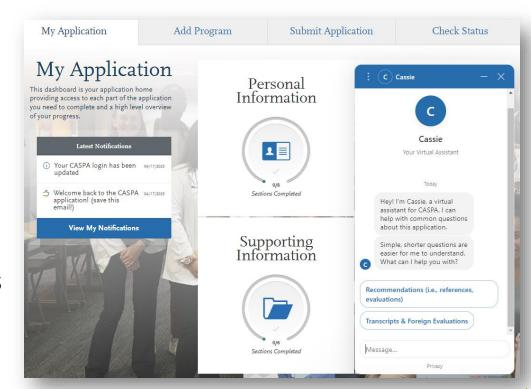


New Features



Chatbot Feature within the Application

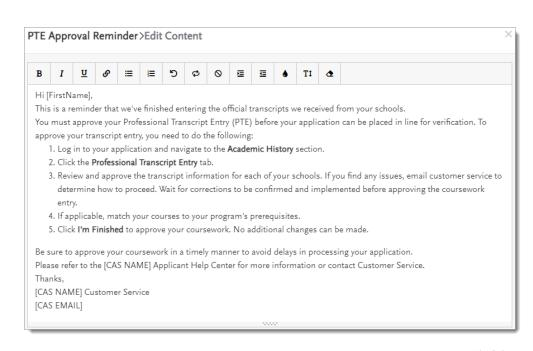
- Al chatbot, nicknamed Cassie
- Responses and links custom to the CAS
- If additional help is needed, applicant is forwarded to live support



LIAISON

Professional Transcript Entry (PTE) Reminder Email*

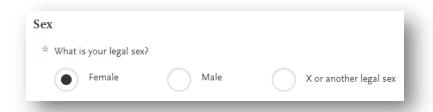
- PTE service available in select CASs that collect coursework
- Reminder every 7 days to review and approve entered coursework





Optionally Add Third Gender/Sex Value*

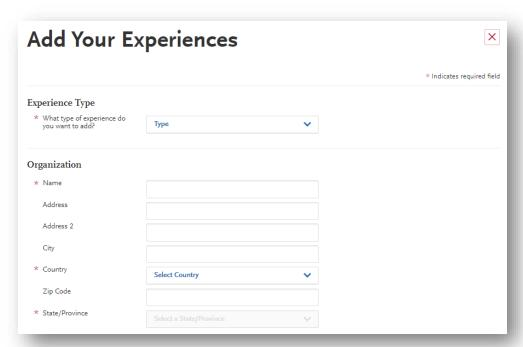
- 3rd custom gender/sex option
- Supports CASs and programs to meet new guidelines and new options from state and federal governments
- New option appears in WebAdMIT, Liaison Outcomes, CAS API, Analytics by Liaison





Edit In Progress Experiences After Submission*

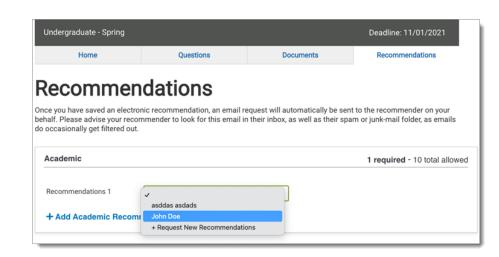
- Update in progress experiences (i.e., experiences with no end date)
- You get current information throughout cycle





Applicants Create and Select from Custom Recommender Pool*

- For CASs that have programlevel recommendations
- Enter recommender's information once, and then reselect recommender for other programs





Standardized Test Updates and Integrations

- New CLEP Foreign Language Tests*
 - French, German, and Spanish
- IELTS Official Test Score Integration*
 - Applicants self-report IELTS test scores and TRF Number in application
 - Applicants contact IELTS to submit official test scores to a CAS
 - You can view official IELTS scores in WebAdMIT and CAS API



Shared Lookup Table Updates

- Updates to fields with predefined answer values (e.g., County and Country fields)
- Implemented twice a year
- Affects CAS application and other portals like:
 - WebAdMIT
 - CAS API
 - Liaison Outcomes
 - Analytics by Liaison

Shared Lookup Table Updates

Overview

Many fields in the Applicant Portal contain predefined answer values that applicants can select; for example, the Country and Country fields both have predefined answer values. These values are housed in shared "lootup tables," which are viewable in your CASS/UniCAS's data dictionary file.

Periodically, we receive requests to update these lookup tables to include additional response options for some of the standard questions in the Applicant Portal. We strive to respond to these requests while acknowledging that some updates can potentially impact shoots leveraging that data. For example, changes to the lookup tables are reflected in data dictionaries. You can use these updates to make changes to your settings for any data extractions, where needed. Portals impacted by lookup table changes include:

- Analytics by Liaison: a data reporting tool.
- API: a data integration tool
- . Liaison Outcomes: an admissions review system and CRM.
- . WebAdMIT: an admissions review system.

As we update shared lockup tables, applicants will see these changes in the application. You can download updated data dictionary files that will help you if you export data from our portals to your school's Student Information System (SIS) or another database. See below for the timeline and guidance for optimal implementation.

Timeline

Updates to the shared lookup tables are released biannually in the spring and fall. You can submit lookup table change requests throughout the year to a member of your account feam.

- Table of contents

Changes to Applicant Portal Lookup Tables Where New Lookup Table Values Appear

Changes to the Data Dictionaries and Master Code

Overview

Timeline

For the Fall 2023 lookup updates, review these important dates (note that they are subject to change)

- June 15, 2023: final date to submit lookup table value requests.
- June 23, 2023: new lookup table values finalized.
- * August 27, 2023: new lookup table values appear in the Applicant Portal and updated data dictionaries are available

Changes to Applicant Portal Lookup Tables

Coming soon!

Where New Lookup Table Values Appear

On August 27, 2023, applicants can select the new options in the application. Once the new lookup table values become available to applicants, they're reflected in the applicant's profile, within the application PDF, and in our products (e.g., Analytics by Liaison, API, Liaison Outcomes, and WebAdMIT).

Changes to the Data Dictionaries and Master Code Lists

When new lookup table values are released, you should download a new data dictionary, which will contain the new lookup table values that correspond to the Changes to Applicant Portal Lookup Tables.

Data dictionaries are Excel files that list all the application fields you can search by or export from our products. They include each field name, field type (e.g., numeric, Boolean, etc.), and associated lookup tables. These files can help information Technology (IT) teams anticipate what will be exported, which is useful information when inneoting asolicions data into a searcase Subtent information when the inneoting asolicion data into a searcase Subtent information when the inneoting asolicion data into a searcase Subtent information when the inneoting asolicion data into a searcase Subtent information when the inneoting asolicion data into a searcase Subtent information when the inneoting asolicion data into a searcase Subtent information when the inneoting asolicion data into a searcase Subtent information when the inneoting asolicion data into a searcase Subtent information when the inneoting asolicion data into a searcase Subtent information when the inneoting asolicion data into a searcase Subtent information when the inneoting asolicion data into a searcase Subtent information when the inneoting asolicion data into a searcase Subtent information when the inneoting asolicion data into a searcase Subtent information when the inneoting asolicion data into a searcase Subtent information when the inneoting asolicion data into a searcase Subtent information when the inneoting asolicion data into a searcase Subtent information when the inneoting asolicion data into a searcase Subtent information when the inneoting asolicion data into a searcase Subtent information when the inneoting asolicion data into a searcase Subtent information when the inneoting asolicion data into a searcase Subtent information and a searcase subtent information as a searcase and a s

For WebAdMIT, you can also access the Master Code Lists for college, degree, and high school data. These master code lists include all the possible values for the select data, but due to the number of possible values, they are stored separately from the standard data dictionary. Additionally, these Master Code Lists are updated once a year in the spring.

If your school imports these fields directly from our system to yours, these new options will begin appearing in your exports as applicants select them. If you currently export data from our portals to your school's SIS or another database, share these new lookup table values and data dictionaries with your IT seam. Additionally, if you created a "crosswalk" from our portals to your located as in your SISFORM, you may need to update this crosswalk for the newly added options.

To access a product's data dictionary

- Analytics by Liaison: not applicable.
- . CAS API: use the data dictionary API endpoint.
- . Liaison Outcomes: under the Import/Export section in the Settings menu, click Field Dictionary to view the fields available in Outcomes.
- WebAdMIT under the Help panel in the Menu Bar, click Data Dictionary Pane to generate a new data dictionary. You can also download Master Code Lists





Need help with new features?

- Review the release notes
- Contact a member of your account team to learn what's turned on for your CAS
- Check out the WebAdMIT Help Center
- Contact the Client Support Specialist team at:
 - webadmitsupport@liaisonedu.com
 - **-** 857-304-2020



Liaison Academy



<u>Mission:</u> foster excellence in admissions through the production and dissemination of information and knowledge.

Your time is important!

Use Liaison Academy to:

- Quickly access all Liaison product resources
- Learn more about Liaison's products
- Educate and train staff who join your team



Register at learn.liaisonedu.com

Create an account to access:

- Live training events
- Onboarding toolkits
- On-demand eLearning courses
- Product learning paths
- Professional development workshops
- Training videos
- Webinars







Thank You

Liaison Academy Education & Knowledge Team academy@liaisionedu.com